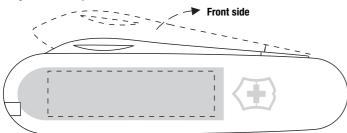
The product pictures and the inscription surfaces illustrated (grey areas) are in a scale of 1:1. The inscription is placed by our experts inside these grey areas, observing optical and graphic rules, and in line with the request of the customer with regard to logo, letters/text.



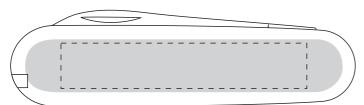
# ● Tampoprint ● Hot stamping



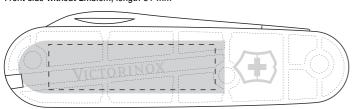
«Original Swiss Army Knives»




Front side with Emblem, length 91 mm



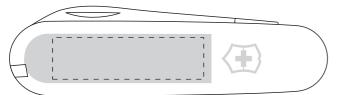
Front side without Emblem, length 91 mm



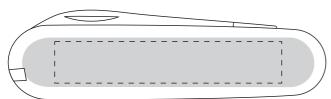
Front side translucent always with Emblem, length 91 mm



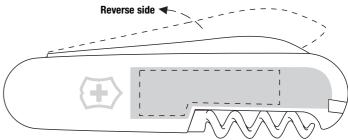
Front side translucent always with Emblem, length 91 mm, Altimeter and Voyager



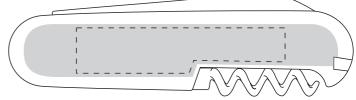
Front side with Emblem, length 84 mm



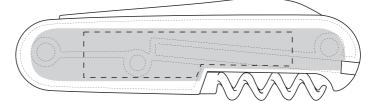
Front side without Emblem, length 84 mm



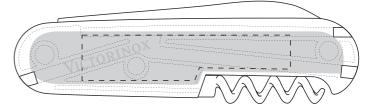
Reverse side with Emblem, length 91 mm



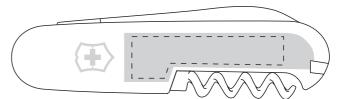
Reverse side without Emblem, length 91 mm



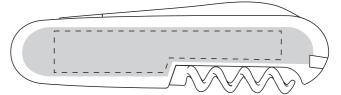
Reverse side translucent without Emblem, length 91 mm



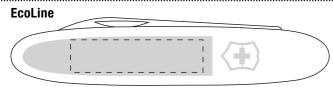
Reverse side translucent without Emblem, length 91 mm, Altimeter and Voyager



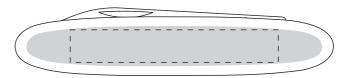
Reverse side with Emblem, length 84 mm



Reverse side without Emblem, length 84 mm



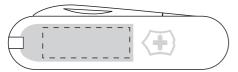
Front side with Emblem, length 84 mm



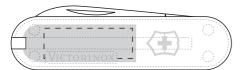
Front side without Emblem, length 84 mm (reverse side with same surface)

For the other model sizes of the EcoLine series the same inscription information applies as for the «Original Swiss Army Knives» above.

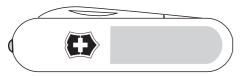
### **Small, Elegant Pocket-Tools**



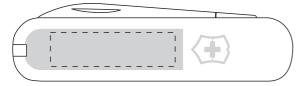
Front side with Emblem, length 58 mm



Front side translucent, length 58 mm

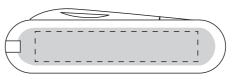


Front side with LED, Emblem is always on the front, length 58 mm

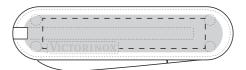


(for models 0.88.., 0.89.., 0.90.. external locking-release by means of slider)

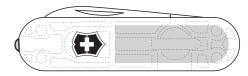
Front side with Emblem, length 74 mm



Front side without Emblem, length 58 mm (reverse side with same surface)



Reverse side translucent, length 58 mm

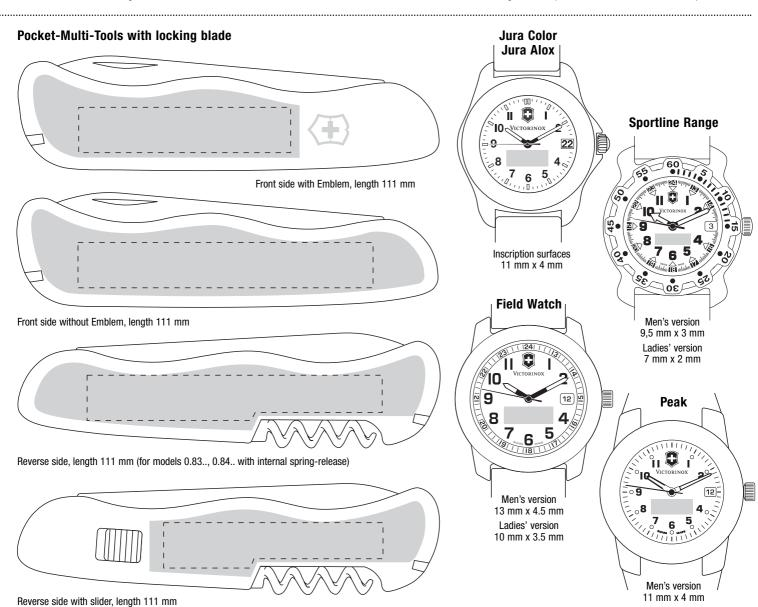


Front side translucent with LED, Emblem is always on the front, length 58 mm



Front side without Emblem, length 74 mm (reverse side with the same surface)

Ladies' version 9 mm x 3 mm

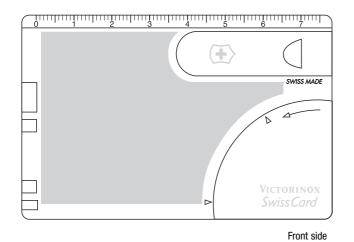


### **CROSS-Sets**

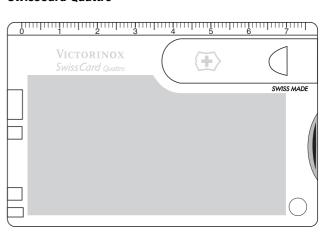


Each inscription surface requires a separate die.

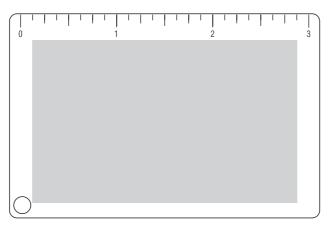
#### SwissCard Classic



#### **SwissCard Quattro**

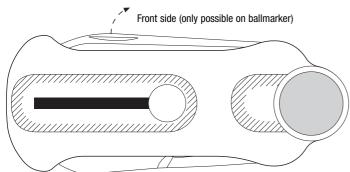


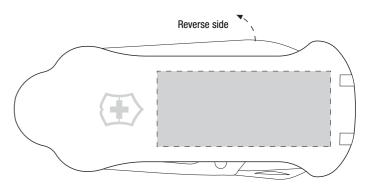
Front side



Reverse side SwissCard Classic/Quattro

### GolfTool





**Additional ballmarkers** 



A.7090 with standard imprint



A.70 90.0 (without imprint/priming) for customer specific imprint



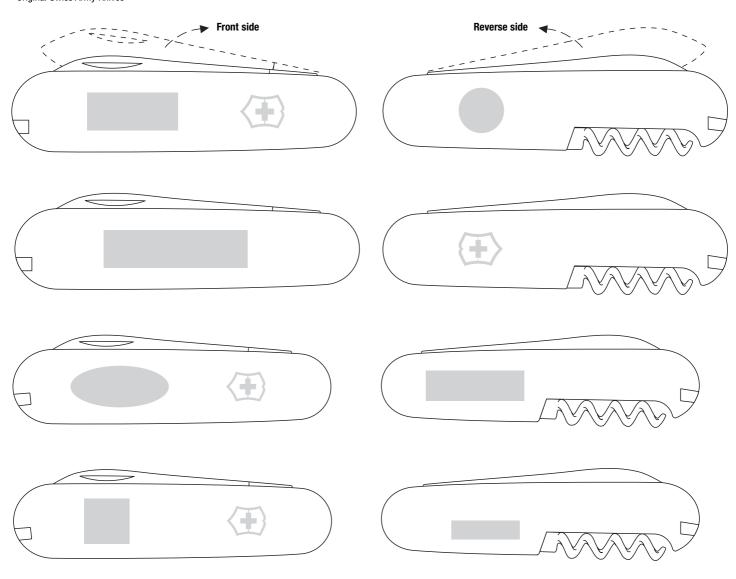
# Positioning of Metal Inlay

### (only for polished Cellidor handles)

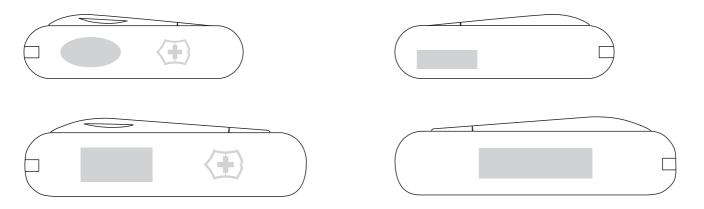
Metal inlays give the promotional article a valuable and up-market look provided they are kept discretely small. Below you will find some examples of good positioning of your company logos.

## **Multi-purpose Pocket-Tools**

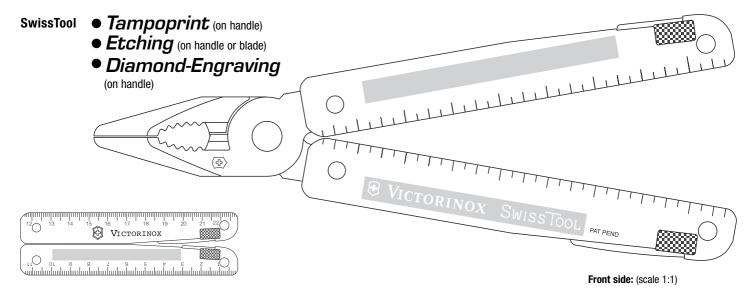
«Original Swiss Army Knives»



#### **Small, Elegant Pocket-Tools**

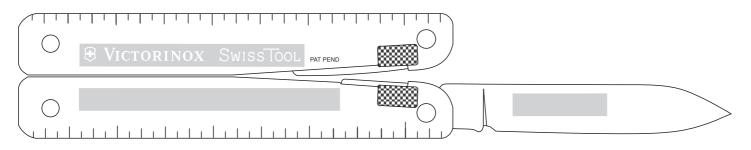




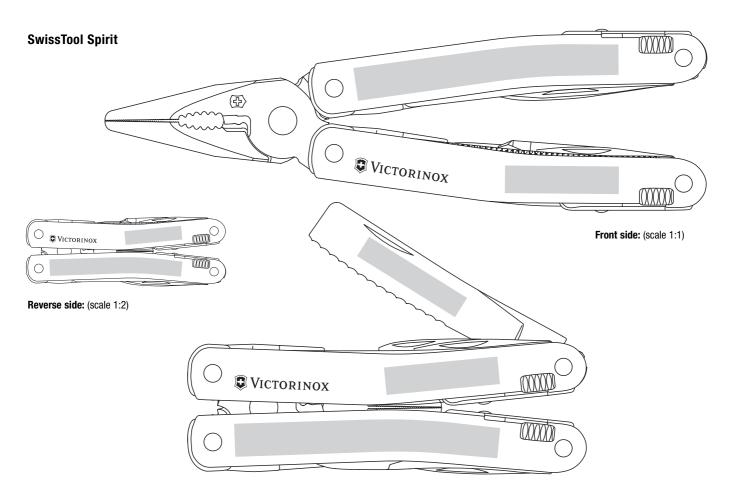


Reverse side: (scale 1:2)

Reverse side: The VICTORINOX Logo is stamped into the metal.



Important: It is essential to indicate the required position of the inscription and the orientation of the reading.



Important: It is essential to indicate the required position of the inscription and the orientation of the reading.